



DMA Guide for Parents/Guardians:

Option A





Table of Contents

Introduction	2
Section 1: What is Lightspeed Systems	3
Section 2: After-School DMA Parent Options – Option A	5
Section 3: DMA Features	6
During School Hours and After School Hours	6
3.1 Webfiltering	6
3.2 Application Control	6
During Sleep Hours	7
3.3 Logging-out of Device	7
Section 4: Getting Started	8
Section 5: Creating Your Parent Portal Account	8
Section 6: Accessing the Parent Portal	11
Section 7: Web Activity	13
Section 8: Web Rules	14
8.1 Pause Web Browsing	15
8.2 Manage YouTube Access	16
8.3 Manage Social Media	17
Section 9: Weekly Reports	18
Section10: Sign out	19
Section 11: Resetting Password	20





Introduction

In today's digital age, personal learning devices (PLDs) have become an integral part of education. While these devices offer immense opportunities for learning and growth, it is crucial to ensure they are used safely and responsibly. This is where our Device Management Application (DMA) comes in.

Option A of our DMA is designed to provide a balanced approach, combining school oversight with parental involvement. It features:

- 1. Adherence to school-set rules during school hours (which are defined by the school), ensuring your child's/ward's focus on learning.
- 2. A parent portal that allows you some controls after school hours, empowering you to guide your child's/ward's device use.
- 3. Implementation of sleep hours, supporting your child's/ward's health and wellbeing by encouraging proper rest.

This guide will walk you through the features of Option A, to help you understand how it works to create a safe, productive digital environment for your child/ward both in and out of school, while giving you tools to participate actively in managing their device use after school hours.

By choosing this option, you are taking an important step in collaborating with the school to guide your child/ward in their digital journey, fostering good habits, and supporting their learning.





Section 1: What is Lightspeed Systems

The mission of Lightspeed Systems is "Helping school communities provide safe, secure, and equitable education."



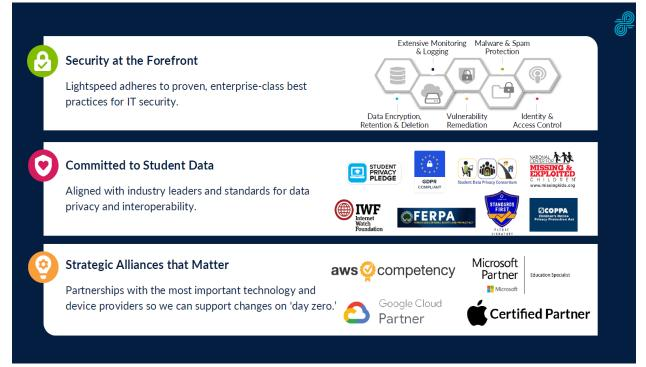
Lightspeed Systems has presence in more than 42 countries, serving more than 31 thousand schools.

Lightspeed Lightspeed is dedicated to providing time-Systems[®] saving solutions and empowering schools to focus where it matters moststudents and learning. **42**+ 25m+ **11m**+ 31k+ Students Schools Served Countries Devices Protected Protected Globally

asiapac 💿



Lightspeed Systems is a certified Google Cloud Partner, among other partnerships with major technology and device providers, and is aligned with industry leaders and standards for data privacy and interoperability.



asiapac 🚳



Section 2: After-School DMA Parent Options – Option A

This guide is for parents/guardians who have selected **Option A** for your child's/ward's PLD.

This option is for parents/guardians who prefer to take charge of the level of restrictions for your child's/ward's use of the PLD after school hours regulated by the DMA.

	Option A		
Protects students from	Web content filtering includes, but not limited to, the		
objectionable content	following categories:		
	Violent/extremist content		
	Sexual/pornographic content		
	Gambling-related content		
	Parents/Guardians will be able to include additional web		
	content filtering by submitting a request to the school.		
Reduce distractions from	1. Parents/Guardians will be able to install additional		
learning through control of	applications by submitting a request to the school.		
applications	2. As these applications will be accessible both during		
	and after school hours, please ensure that the		
	requested applications support your child's/ward's		
	learning.		
Limit screen time	Parents/Guardians can:		
	 modify the amount of screen time for your 		
	child/ward by submitting a request to the school		
	for your preferred sleep hours;		
	• turn your child's/ward's web browsing on or off,		
	controlling whether the device can access the		
	internet; and		
	 allow/disallow certain categories of web access. 		
Monitor students' cyber	Parents/Guardians can track your child's/ward's browser		
activities	history via viewing web activity on the Lightspeed Parent		
	Portal. A weekly student online activity report is also sent		

Note: Parents/guardians can only control your child's/ward's PLD <u>after school hours</u>. The controls will have no effect during school hours, as defined by the school.

asiapac 💿




Section 3: DMA Features

During School Hours and After School Hours

3.1 Webfiltering

Your child's/ward's PLD will be protected by the webfilter put in place by Lightspeed Systems. If your child/ward visits an undesirable site, the following block screen will appear.



If you encounter any site that you wish to block, submit the request to the School DMA Admin. The School DMA Admin will verify if the site is used for teaching and/or learning before proceeding to block it If not required.

3.2 Application Control

Your child/ward will not have access to the Chrome Web Store nor the Google Play Store. To install any additional extensions and/or applications, you will need to submit the request to the School DMA Admin.

As these extensions and/or applications will be visible during school hours and after school hours, please ensure that the requested applications and/or extensions support your child's/ward's learning. The School DMA Admin will verify if the application/extension is compatible with your child's/ward's PLD before proceeding to install it.





During Sleep Hours

3.3 Logging-out of Device

Your child's/ward's PLD will be set to the default sleep hours from 11.00pm to 6.30am.

For academic year 2025, you will be able to select from the following standard sleep hours settings:

- 1. Mon-Sun, 11.00pm 6.30am (default setting)
- 2. Mon-Sun, 10.00pm 6.30am
- 3. Mon-Sun, 9.00pm 6.30am
- 4. Mon-Sun, 8.00pm 6.30am
- 5. Mon-Sun, 7.00pm 6.30am

Should you wish to change the default sleep hours to one of the other four standard sleep hours setting as shown above, please contact the School DMA Admin.

Your child/ward will be automatically logged out of the device and will not be able to log back during sleep hours.

The following image shows what your child/ward will see on their Chromebook during sleep hours.



You are not authorised to use this device. Please contact the administrator for sign-in permission.





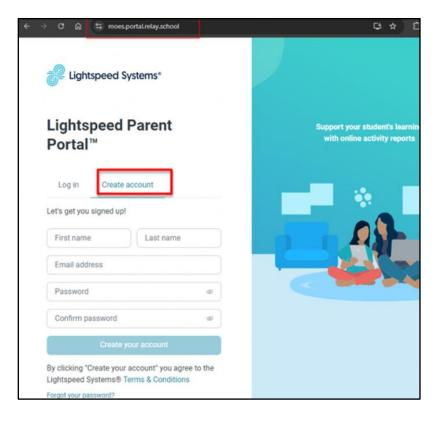
Section 4: Getting Started

After choosing Option A, you will need to complete the following steps to be able to login to the Lightspeed Parent Portal to manage and control your child's/ward's device after school hours:

- 1. The School DMA Admin would have collected the following details from you:
 - Your preferred email address (e.g., xxx@gmail.com, xxx@yahoo.com, xxx@live.com)
 - Your child's/ward's student iCON email (e.g., xxx@students.edu.sg)
- 2. **Lightspeed Account Setup:** You will receive a notification from the School DMA Admin to proceed to the next step of creating your parent portal account.

Section 5: Creating Your Parent Portal Account

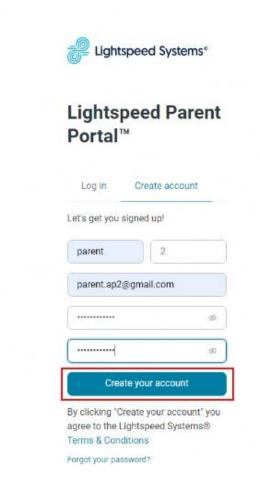
- 1. Launch your preferred browser on your laptop or mobile device.
- 2. Navigate to the Lightspeed Parent Portal by entering the following address in the URL bar: <u>https://moes.portal.relay.school</u>
- 3. Click on the "Create account" tab.







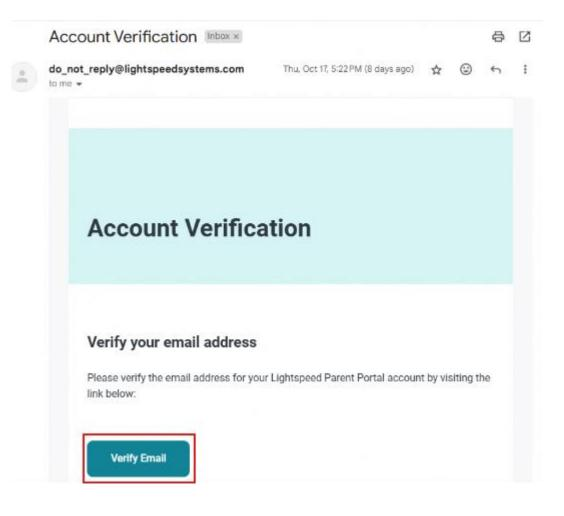
- 4. **Follow the on-screen instructions** to create your Lightspeed Parent Portal account.
 - a. Use the email address you provided to the School DMA Admin.
 - b. Create a new password for your account.







- 5. Email Verification:
 - a. After creating your account, you will receive a verification email from Lightspeed.
 - b. Check your mailbox for this email.
 - c. Verify your email address to complete the account creation process.







Section 6: Accessing the Parent Portal

1. Enter your email address and password in the provided fields to log in

Lights Portal	peed Parent ™
Log in	Create account
Welcome ba	ck. Please log into your account.
parent.ap2	2@gmail.com
	ø
Rememb	er me
	Log in





- 2. After logging in, you will see the following page:
 - a. Your child's/ward's iCON account: Check that this account name is correct. If the child/ward account name is incorrect, please contact your School DMA Admin.

a Lightspee	ed Systems®		
🕅 Web activit	t <u>y</u>	Web activity	
Meb rules		Dma_Etd_Stua (ICON) 🛛 🗸	
		Off Pause web browsing	
		Past 7 days	
		All	Allowed
		Q Search for URL	
		Address	
		Today, Nov 08, 2024 0 Total 0 Allowed 0 Blocked	
parent 1 parent.ap1@	ogmail.com	Yesterday, Nov 07, 2024 14 Total 12 Allowed 2 Blocked	
		Wednesday, Nov 06, 2024	





Section 7: Web Activity

Web Activity

a. **View detailed web activity:** Access a report showing the number of visits and websites your child/ward has accessed over the past 7 days.

Lightspeed Systems*	1
Sectivity Web activity	Web activity
Meb rules	Dma_Etd_Stua (ICON) 🗸
	Off Pause web browsing
	All
	Q Search for URL
	Address
	Today, Nov 08, 2024 0 Total 0 Allowed 0 Blocked
	Yesterday, Nov 07, 2024 14 Total 12 Allowed 2 Blocked
	Wednesday, Nov 06, 2024 0 Total 0 Allowed 0 Blocked
	Tuesday, Nov 05, 2024 0 Total 0 Allowed 0 Blocked
	Monday, Nov 04, 2024 13 Total 12 Allowed 1 Blocked
parent 1	Sunday, Nov 03, 2024 0 Total 0 Allowed 0 Blocked
parent i parent.ap1@gmail.com	Saturday, Nov 02, 2024 0 Total 0 Allowed 0 Blocked

Note: Refer to 8.1 Pause Web Browsing to activate the "Pause web browsing" function.

asiapac 💿



Section 8: Web Rules

Access web rule settings: Toggle to the web rules section to customise the following settings:

- a. Pause web browsing: Temporarily pause internet access.
- b. Video (YouTube): Restrict access to YouTube videos.
- c. Social media: Allow all, block all or customise access to popular social media platforms. The 'Manage Social Media' chapter of the guide will provide more information.

Lightspeed Systems*	
型 Web activity	Web rules Decide which web rules to block or allow on your student's device. Your school district manages categori
Web rules	Dma_Etd_Stui (ICON) V
	Or Pause web browsing
	Video
	YouTube YouTube YouTube YouTube Protected See details Off Powered by Lightspeed Smart Play*
	Social media Allow all
	Docked Ø Pinterest
	Blocked X (formerly Twitter)
	isocked instagram
	Bocked Facebook





8.1 Pause Web Browsing

Pause web browsing: Temporarily pause web browsing access on your child's/ward's device for 1 hour, 3 hours, or until the next morning.

Activation: Select one of these options to activate the screen time control.

On Pause web browsing	
O For 1 hour	
For 3 hours	
O Until tomorrow morning	
Paused until 12:20 PM	

Note: Same steps can be done under <u>Web Activity</u> to **Pause web browsing.**





8.2 Manage YouTube Access

You can toggle on or off the setting to regulate your child's/ward's access to YouTube after school hours.

Setting to **Blocked** will block all access to YouTube.

Video				
Blocked	YouTube	^		

Setting to **Allowed** will allow access to YouTube.

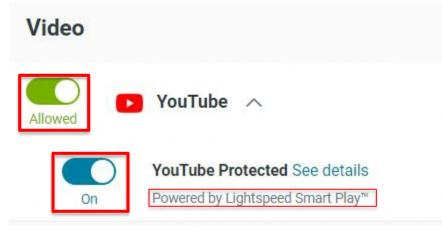
Video		
Allowed	► YouTube ∧	

YouTube Protected: Allow educational YouTube content only.

Lightspeed Smart Play is a child-friendly YouTube filter designed to provide a safe viewing experience. It blocks mature content and hides inappropriate thumbnails.

Students can still access educational videos via direct links when Lightspeed Smart Play is activated.

To activate Lightspeed Smart Play, YouTube must be set to **Allowed** and YouTube Protected must be set to **On**.







8.3 Manage Social Media

You can toggle on or off to regulate your child's/ward's access to the specific common social media sites.

Choose one of the following options:

a. Allow All: Permit access to the social media sites listed

Social	media Block all
Allowed	Pinterest
Allowed	X (formerly Twitter)
Allowed	Instagram
Allowed	Facebook

b. Block All: Complete restriction of social media access.

Social	media Allow all
Blocked	Pinterest
Blocked	X (formerly Twitter)
Blocked	o Instagram
Blocked	存 Facebook

c. **Customise:** Access given to specific social media platforms.



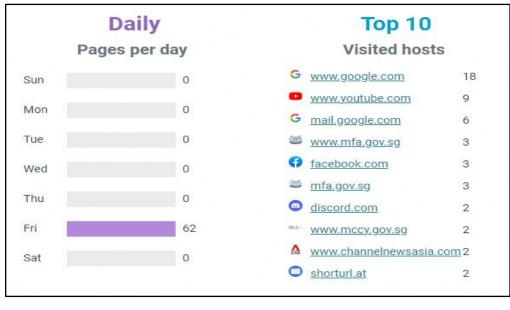




Section 9: Weekly Reports

Receive weekly email reports: Receive a summary of your child's/ward's web browsing activity for the week directly from the Lightspeed Filter email account (<u>do not reply@lightspeedsystems.com</u>). An example of the summary is as follows:

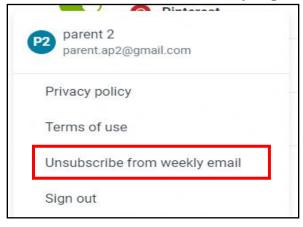
Filter Portal Weekly Report Inbox x		
o do_not_reply@lightspeedsystems.com		
	Lightspeed Systems*	
	Weekly Student Online Activity Report Dma_Etd_Stul	
	Browsed 25 Different hosts	Visited an average of 9 Pages each day





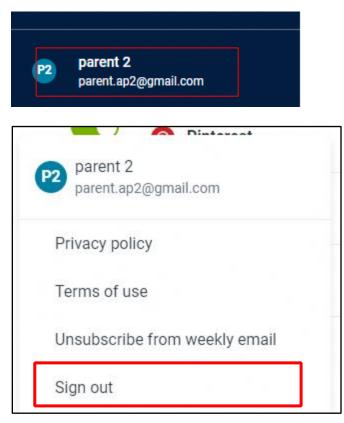


To unsubscribe from the weekly Lightspeed email, click on the "Unsubscribe" link.



Section10: Sign out

To sign out of the portal, click on the user icon on the dashboard, then click on "Sign Out".





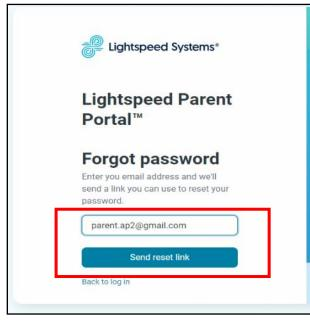


Section 11: Resetting Password

1. Click on the "Forgot your password?" link if you have forgotten your password.

Log in Create account Welcome back. Please log into your account.	Portal™	Parent
account.	Log in Create ad	count
		g into your
Email address	Email address	
Password #	Password	685

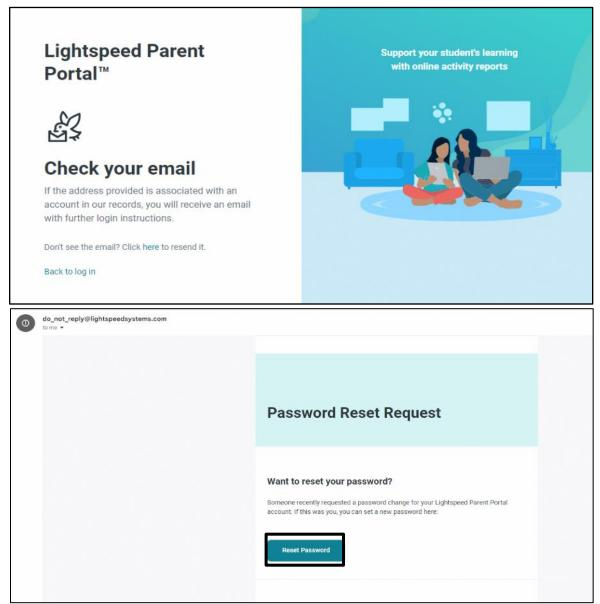
2. Enter your email address and click "Send reset link".







3. **Check your email:** An email with password reset instructions will be sent to the email address you provided.







4. Follow the instructions to reset your password.

Lightspeed Syste	ems®
Password Res	et
Enter your new password	
	ø
	ø
Reset your passwor	rd

5. Log in: Once your password has been reset, please log back into the portal with your new password.

Eight	speed Systems®
Lights Portal	peed Parent ™
Log in	Create account
Welcome bac account.	ck. Please log into your
Email addr	ress
Password	Ś
Remember	er me

If you have other questions, including changing of after-school DMA Parent Options, please contact the respective school's DMA Admin.